





Al Rayan Investment - Asset Management Group Global Market Snapshot - September 2014



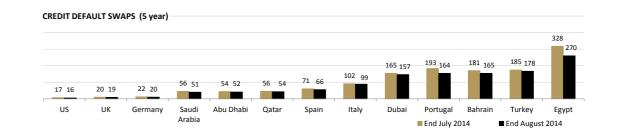
COMMODITIES			Change %			
	Unit	31-Aug-14	1 Month	Month 3 Months		
Oil (Brent)	\$/barrel	103.2	-3.1%	-3.9%	-3.8%	
Oil (WTI)	\$/barrel	96.0	-1.4%	-4.0%	2.1%	
Gas (Henry Hub)	\$/mmBtu	4.0	7.6%	-10.3%	-7.3%	
Gold	\$/oz	1,287.5	0.4%	3.3%	6.8%	
Steel (HRC)	\$/t	662.0	1.1%	6.3%	4.7%	
Copper	\$/mt	6,982.0	-1.9%	2.0%	-5.1%	
Aluminium	\$/mt	2,113.3	4.6%	13.9%	16.7%	
Ethylene	\$/mt	1,280.0	-3.8%	4.5%	1.2%	
Urea	\$/mt	340.0	3.0%	7.9%	-9.3%	

CURRENCIES (vs l	Change %				
	31-Aug-14	1 Month	3 Months YTD		
EUR	1.3132	-1.9%	-3.7%	-4.8%	
GBP	1.6598	-1.7%	-0.9%	0.2%	
CHF	0.9182	-1.0%	-2.5%	-3.2%	
CNY	6.1436	0.5%	1.7%	-1.5%	
JPY	104.0900	-1.2%	-2.2%	1.1%	
BRL	2.2359	1.4%	0.1%	5.6%	
INR	60.5150	0.4%	-2.3%	2.0%	
RUB	37.1189	-3.9%	-6.0%	-11.4%	
EGP	7.1508	0.0%	0.0%	-2.9%	

INTEREST RATES								
	31-Aug-14	1 Month	3 Months	12 Months				
3m SAIBOR SAR	0.95%	0.95%	0.95%	0.96%				
3m EIBOR AED	0.71%	0.72%	0.73%	0.86%				
3m LIBOR USD	0.23%	0.24%	0.23%	0.26%				
US 2Y Treasury	0.49%	0.53%	0.37%	0.40%				
US 10Y Treasury	2.34%	2.56%	2.48%	2.78%				
US 10-2Y Treasury	1.85%	2.03%	2.10%	2.39%				
Fed Rate	0.25%	0.25%	0.25%	0.25%				
BOE Rate	0.50%	0.50%	0.50%	0.50%				
ECB Rate	0.15%	0.15%	0.25%	0.50%				

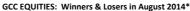
GCC CURRENCIES

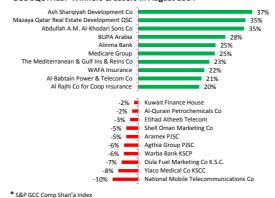
	USD	QAR	SAR	AED	KWD	OMR	BHD
USD	1.0000	3.6415	3.7504	3.6730	0.2848	0.3850	0.3770
QAR	0.2746	1.0000	1.0300	1.0087	0.0782	0.1057	0.1035
SAR	0.2666	0.9709	1.0000	0.9793	0.0759	0.1027	0.1005
AED	0.2723	0.9914	1.0211	1.0000	0.0775	0.1047	0.1026
KWD	3.5117	12.7877	13.1752	12.9032	1.0000	1.3517	1.3237
OMR	2.5973	9.4607	9.7371	9.5484	0.7398	1.0000	0.9801
BHD	2.6524	9.6618	9.9502	9.7466	0.7555	1.0203	1.0000



EQUITIES

		Market Cap	12m Trailing	12m Trailing	Change %		
Markets	31-Aug-14	(USD bn)	P/E (x)	Div yield	1 Month	3 Months	YTD
Saudi Arabia	11,112	602.2	21.4	2.6%	8.8%	13.1%	30.2%
Qatar*	13,597	198.0	17.0	3.7%	5.6%	-0.7%	31.0%
Abu Dhabi	5,083	125.9	14.4	3.3%	0.5%	-3.2%	18.5%
Kuwait	492	115.4	20.2	3.1%	2.1%	-0.2%	8.7%
Dubai	5,063	91.5	21.0	1.9%	4.8%	-0.5%	50.2%
Bahrain	1,472	22.3	11.3	4.6%	0.0%	0.9%	17.9%
Oman	7,367	20.4	11.1	3.8%	2.3%	7.4%	7.8%
China	2,217	2,657.6	10.7	3.1%	0.7%	8.7%	4.8%
Brazil	61,288	901.6	18.3	3.9%	9.8%	19.6%	19.0%
India	26,638	734.1	18.8	1.6%	2.9%	10.0%	25.8%
Europe (STOXX)	342	11,460.6	20.6	3.6%	1.8%	-0.7%	4.2%
US (S&P 500)	2,003	18,348.3	18.0	1.9%	3.8%	4.1%	8.4%
VIX	12.0				-29.3%	5.1%	-12.7%





NEWS: Most read 'Gulf' stories in the last month *

- 1. Saudi Arabia Drafts Foreign Limits for \$580 Billion Bourse
- 2. Saudi Stocks Jump to 6-Year High on Ownership Rules; Dubai Gains
- 3. Dubai DIFC Authority CEO Jeffery Singer Steps Down
- 4. Israel Finds Silent Backing by Arab Nations Hostile to Hamas
- 5. Qatar Emir Issues Law Raising Foreign Investment Limit
- 6. Saudi Arabia Allocates \$500 Million for Reconstruction in Gaza
- 7. Three GCC Countries Give Qatar Deadline to Agree to Terms
- 8. Zain's Bahrain Unit to Offer 15% of Capital in IPO Next Month
- 9. Qatar Shares Close at Highest Since June as MSCI Prepares Change
- . Qatar shares close at highest since june as Misch Prepares change
- 10. Saudi Arabia Seizes 5,700 Properties for Mecca Mosque

Al Rayan Investment LLC (Authorised by QFCRA)

* Market cap is for All Share Index

Grand Hamad Street, PO Box 28888, Doha, Qatar

2 +974 4425 3333

nari.info@ alrayan.com

Source: Bloomberg, Al Rayan Investment

Disclaimer: This document and its contents are prepared for your personal use for information purposes only and is not an offer, to buy or sell a security or enter into any other agreement. Projections of potential risk or return are illustrative, and should not be taken as limitations of the maximum possible loss or gain. The information and any views expressed are given as at the date of writing and subject to change. While the information has been obtained from sources believed to be reliable we do not represent that it is accurate or complete and it should not be relied on as such. Al Rayan Investment, its affiliates and subsidiaries can accept no liability for any direct or consequential loss arising from use of this document or its endough the project to change. While the information has been obtained from sources believed to be reliable we do not represent that it is accurate or complete and it should not be relied on as such. Al Rayan Investment, its affiliates and subsidiaries can accept no liability for any direct or consequential loss arising from use of this document or its endough the project of the p

^{*} Source: Bloomberg